





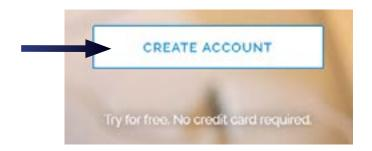
Consumer Reference Guide



WHAT'S INSIDE:

Creating Your Account	p. 3
Creating Child/ren Account/s	p. 4
Activating Your Account	p. 5
Managing Your Subscription p.	6–7

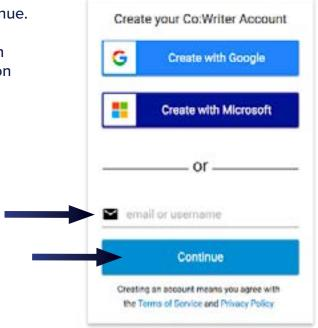
1. Go to the Tool website, click Create Account cowriter.com / snapandread.com / wordbank.io



2. Type your email address and click Continue.

Note that if have an existing login type with Google, Click the Create with Google button and then enter your email address.

If you have an existing login with Microsoft Live or Office 365: Click the Sign in with Microsoft button and then enter your email address.



3. Select I'm a Parent



4. Get started, click Try for 14 days free



CREATING CHILD/REN ACCOUNT/S

Creating an account for your child/ren should happen the same day you create your account. The 14 day trial is based off of the day you created your own account.

Parent First, let's set up your child's account You can try Snap&Read Universal for free with as many children as you like. sprinkles Next THAT'S ALL FOR NOW Parent First, let's set up your child's account

- 1. Type in a unique username for your child (click enter after typing)
- 2. Click Next

- 4. Click Create

3. Type in a password for your child's account

sprinkles password Create

You can try Snap&Read Universal for free with as many children as you like.

For additional children:

- 1. Click Add Child
- 2. Repeat steps 1 3 above



ACTIVATING YOUR ACCOUNT

After your 14 day trial, you need to activate your account by putting in your credit card information. Your card will be charged \$4.99 a month until you cancel your subscription.



- 1. Enter your credit card number.
- 2. Enter the credit card expiration date.
- 3. Enter the credit card CVC.
- 4. Enter the ZIP Code.
- 5. Click Pay \$4.99 to get started!

Pricing Guide:

Snap&Read / Word Bank

Parent

Set up and manage your child(ren).

Protect your child(ren)'s privacy.

\$3.99/child/month

Co:Writer

Parent

Set up and manage your child(ren).

Protect your child(ren)'s privacy.

\$4.99/child/month

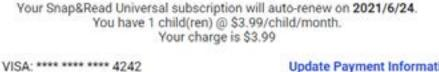
MANAGING YOUR SUBSCRIPTION

1. Log in to your account (using your email address)



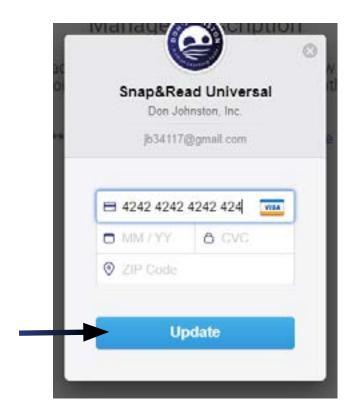
Choose what you wish to manage:

Manage Subscription





Update Payment Information:



Cancel Subscription:

1. Check box beside child's name

O Unused seat(s)

Unused seat(s) to remove

O Total unused seat(s)

Total: \$3.99 for 1 child(ren) @ \$3.99/child/month

Choose child(ren) or unused seats to remove from subscription:

2. Click Remove

